GRADE 2 – 1st term 2020 Health Education [Revision work] Prepared by Miss Krisma Kutowaroo

ACTIVITY 1: Wearing clean clothes

1) Tick the correct box after reading the sentences carefully.

	Good	Bad
	grooming	grooming
a) I wear clean clothes when I come to		
school.		
b) I go to bed with the clothes I wore during		
the day.		
c) I wear the same uniform for several days.		
d) I wear clean underwear everyday.		
e) I wear the same socks for several days.		

2) I match each picture with correct activity.

















3) I name and draw the materials needed to clean my hands

ACTIVITY 2: Hand washing

1) When should you wash your hands?

2) Tick the correct box.

- a) After playing outside.
- b) After clapping your hand.
- c) Before eating.
- d) After playing with animals.
- e) After sneezing.
- f) After playing outside.
- g) After using toilet.

3) Name five things that you do with your hands.

a)
b)
c)
d)
e)

Northlands Pre Primary and Primary School

- 4) a) Observe the pictures below.
 - b) Ring three items you will need to wash your hands.



ACTIVITY 3: Hand washing

1) Write the correct number to show order for hand washing.



2) Tick the correct box.

To be in good health you avoid.

a) Cover your nose when sneezing.
b) Eat food without washing your hands.
c) Nail biting.
d) Cover your mouth when coughing.
e) Nose picking.
f) Putting your fingers in your mouth.
g) Brush your teeth twice a day.

Northlands Pre Primary and Primary School

3) I) Fill the blanks with the correct word.



Bud

 \bigcirc

handkerchief



tooth brush

a) We clean our hands with

II)







Nail cutter

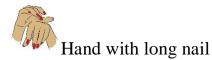
toothbrush

bud

b) We can keep our nails healthy and clean with

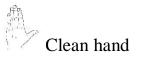
ACTIVITY 4: Personal hygiene

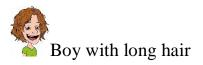
1) Match parts of your body with appropriate way of cleaning.















2) <u>Personal care plan.</u>

a) Tick the correct box.

How often do I?	Daily	Regular
Underwear		
Wash hair		
Socks		
Shower		
Brush teeth		

3) Why is it important to keep your hands clean?

.....

<u>ACTIVITY 5:</u> <u>My mouth and teeth</u>

1) Name and write the parts of the mouth using the given words: Teeth, tongue, gum, lip



2) Name parts of your body using the given words. Neck, ears, tongue, nose, teeth, mouth, eyes, hair



3) Name and draw the materials needed to keep your teeth clean.

