#### **UPPER PRE-PRIMARY SECTION**

Last year classes MLT Revision 1


**Prepared by Ms Umika Ramoo in collaboration with Mrs Soonita Ramoo** 

Full Name of child: \_\_\_\_\_

Guideline:

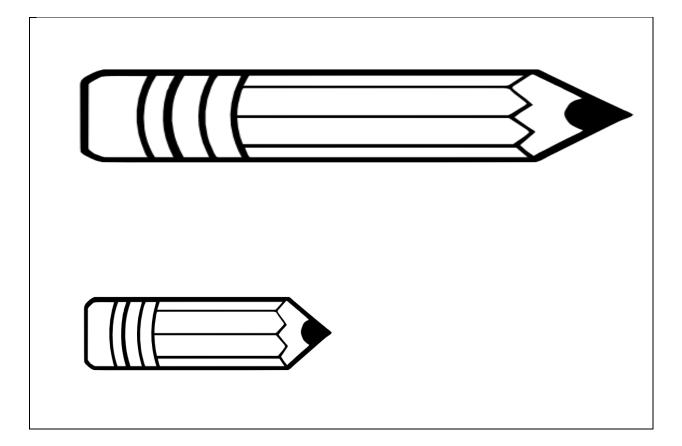
1.Parents are requested to read and guide the child throughout the paper as he/she is still developing his/her fine motor skills. Note pupils may get tired writing and colouring. Please let the child take his/her time to complete the work.
2.To complete <u>atleast 3</u> activities per day in MLT (Maths)

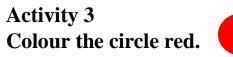
**DAY 1** Activity 1 To write from 1 to 4 between the lines.





#### Activity 2 Colour the <u>long pencil</u>.

Guideline: Parents are requested to read all instructions and ask the child to identify the long pencil. Then the child must be asked to colour the pencil.




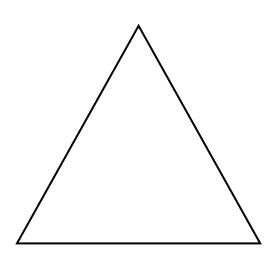






Activity 4 Colour the triangle blue.








Activity 5A To play the following video on youtube. https://www.youtube.com/watch?v=Yt8GFgxIITs

Activity 5B
Name of child: \_\_\_\_\_

Activity 6 To ask the child to write the numbers 0 to 4 below.

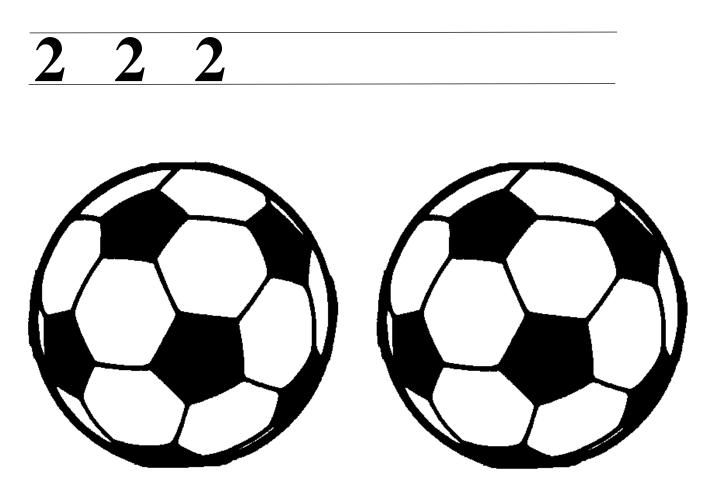
0 1 2 3 4

Activity 7 To write from 5 to 8 in between the lines.




Activity 8 Count and colour the two balls

Guideline: To ask the child to write number 2 bteween the lines, to count the number of balls orally and to colour them.



To write number name "two" between the lines below.

#### t w o




DAY 3 Activity 9A To play the following video on youtube. https://www.youtube.com/watch?v=OEbRDtCAFdU

Activity 9B		
Name of child: _	 	


Activity 10 To ask the child to write the numbers 0 1 2 3 4 5 6 7 and 8 in between the lines.

0	1	2	3	4
5	6	7	8	

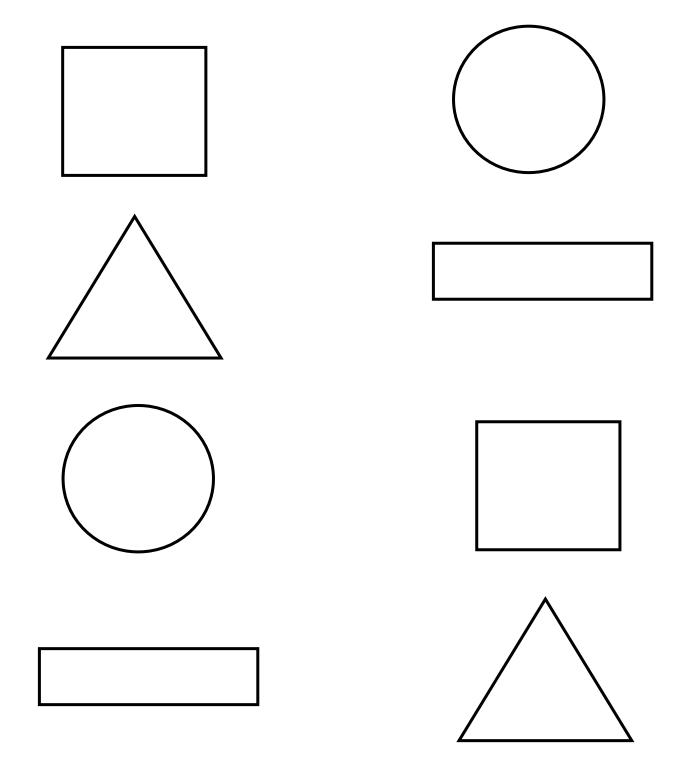
Activity 11 To write from 9 and 10 between the lines.



Activity 12 Ring the square. Oral activity: Ask the child to name the colour of the square.




SUNFIELD CITY/ NORTHLANDS PRE-PRIMARY & PRIMARY SCHOOL Activity 13 (for 3 years pupils only) Match same to same shapes




DAY 4 Name of child: \_\_\_\_\_\_


Activity 14 To write the numbers 0 to 10 in between the lines.




Activity 15 Count and colour 3 fish. To trace and write the number 3.



Write number name Three in between the lines. three



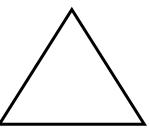
Activity 16 Count and colour 4 bananas. To trace and write the number 4.



Day 5 Name of child: \_\_\_\_\_

Activity 17 Match. rectangle circle triangle

square



#### Activity 18 Write 1 to 10.

0	1	2	3	4
5	6	7	8	
9	10			

#### <u>DAY 6</u>


Activity 19 Write 0 to 10 many times.

0		
1		
1		 
2		
3		
<u>J</u>		
4		
5		
6	 	 
7		


## 8

# 9 10

Activity 20 Match number to quantity.

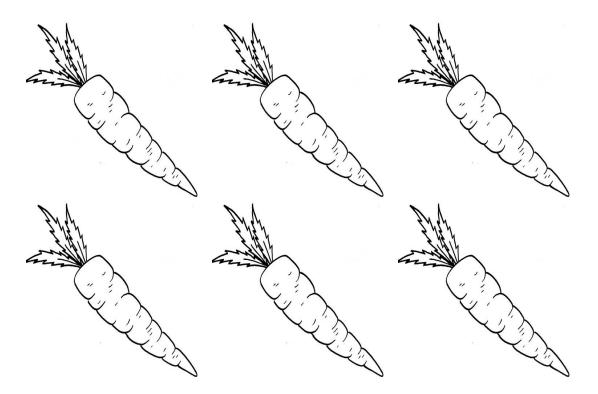


Activity 21 Ring and colour the big square green.



### Write the word Square

Activity 22 Count and colour 5 carrots.



Write the number name **fiv e** 

Activity 23 End the MLT Revision 1 with the following video on youtube. (MLT in French)

https://www.youtube.com/watch?v=fRageyEvFVA