GRADE 1 WEEK 2 – MATHS - Revision

Date: 30 March 2020 Preapred by Ms. Keshini Kistnamah

Guideline: Pupils must draw and copy the questions in their copy book with the help of their parents for good practice. Pupils remember by writing.


1.	Name the shapes below.	
2.	Using a ruler, draw a rectangle and color it red.	
3.	Draw three circles and colour them green	

5.

SUNFIELD CITY & NORTHLANDS SCHOOL

Write the number names.	
1	
2	
3	
4	
5	
6	
7	
8	
9	
10	
Match .	
Three	$\bigcirc \bigcirc $
Eight	END END END
Five	
Six	

6. Ring four ducks.



7.	Draw seven pencils	<i>M</i>	and colour.	

8.	<u>Draw ten erasers</u> and colour them yellow.


9. Tick ($\sqrt{\ }$) the bigger objects.

(a)





(b)





10.Cross (x) the short ruler.






11. Circle the tall giraffe.





12. Read the ordinal numbers



Write the correct answer and example has been done for you.

	2 nd
E E E	

13. Count and write in figures and words.

88888	ABC ABC ABC ABC
In figures:	In figures:
In words:	In words: